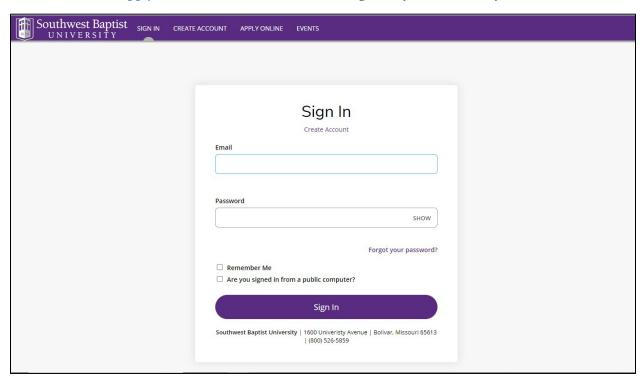


# How to complete your online application

We are so excited you are applying to Southwest Baptist University! Follow these steps to submit your application for admission to SBU. If you have questions, contact the Office of Undergraduate Admissions at (417) 328-1810.

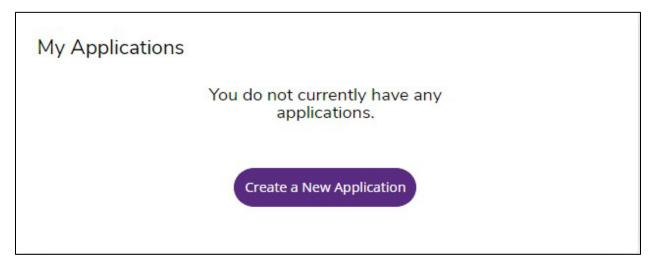
#### Step 1: Create your online account

Go to SBUniv.info/apply and choose "Create Account" or sign in if you have already created an account.



### Step 2: Create a new application

Look for the "My Applications" box on your dashboard. Click the "Create a New Application" button.

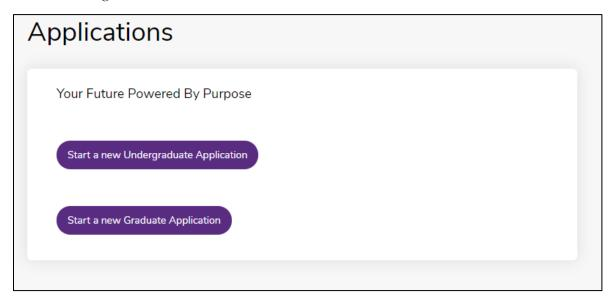




## Step 3: Choose the application you wish to start

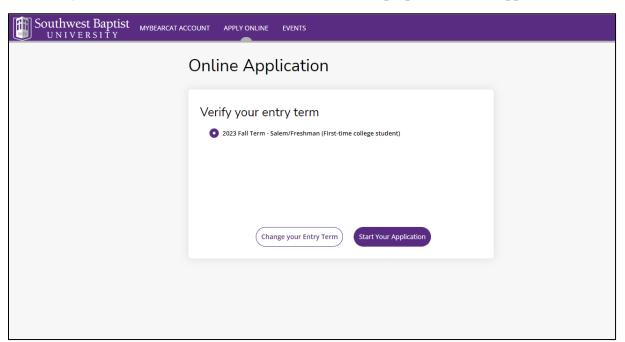
Select the purple "Start a new Undergraduate Application" button if you are pursuing an associate's or bachelor's degree.

Select the purple "Start a new Graduation Application" button if you are pursuing a master's, specialist, or doctorate degree.



### Step 4: Verify your entry term

Make sure your correct start term is selected and then click the purple "Start Your Application" button.





# Step 5: Complete your application

Click 'Save and continue' at the bottom of each section to ensure all sections are complete.

